
# Syfe

## Setup Transfer Plan Guide

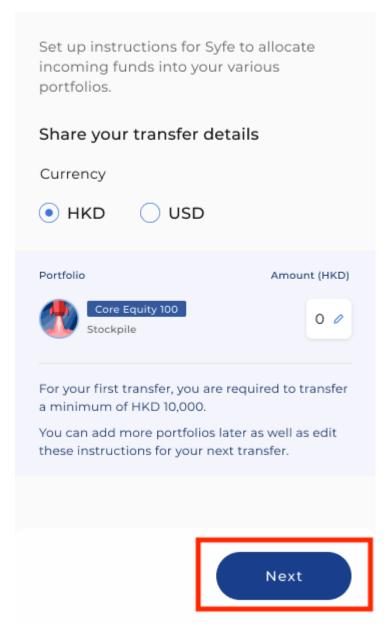


#### 1. Click on "Next" to edit the amount

## ⟨ Transfer funds

SET UP TRANSFER PLAN





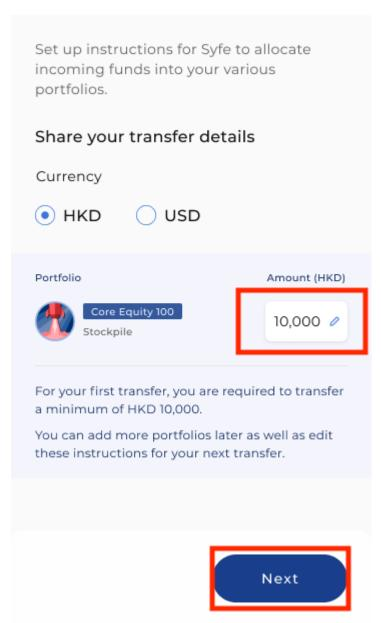


#### 2. Input the deposit amount and hit "Next"

## ⟨ Transfer funds

SET UP TRANSFER PLAN





3. Transfer to the bank account according to the bank account details then hit "I have transferred"

\*\*You can hit "I will transfer later" if you decide to transfer the funds later on

ogin to your online bank accurate which are supported to some sank Transfer using the follows:	rfe via
	wing detail
yfe's account details	
-Amount (HKD)	
10,000	Сору
- Recipient bank	
The Hong Kong and	Сор
Shanghai Banking	
Corporation Limited (004	4)
- Recipient name	
Recipient name Syfe Client Account PTD. ransfer funds to this account	[] Сору
Recipient name  Syfe Client Account PTD.  ransfer funds to this account Recipient account no.	[] Сору
Recipient name  Syfe Client Account PTD.  ransfer funds to this account Recipient account no.	[] Сору
Recipient name  Syfe Client Account PTD.  ransfer funds to this account Recipient account no.  his recipient account no. is special outo fund your portfolios  Bank code	Copy



#### 4. Click on "Done" to confirm the Transfer Summary





